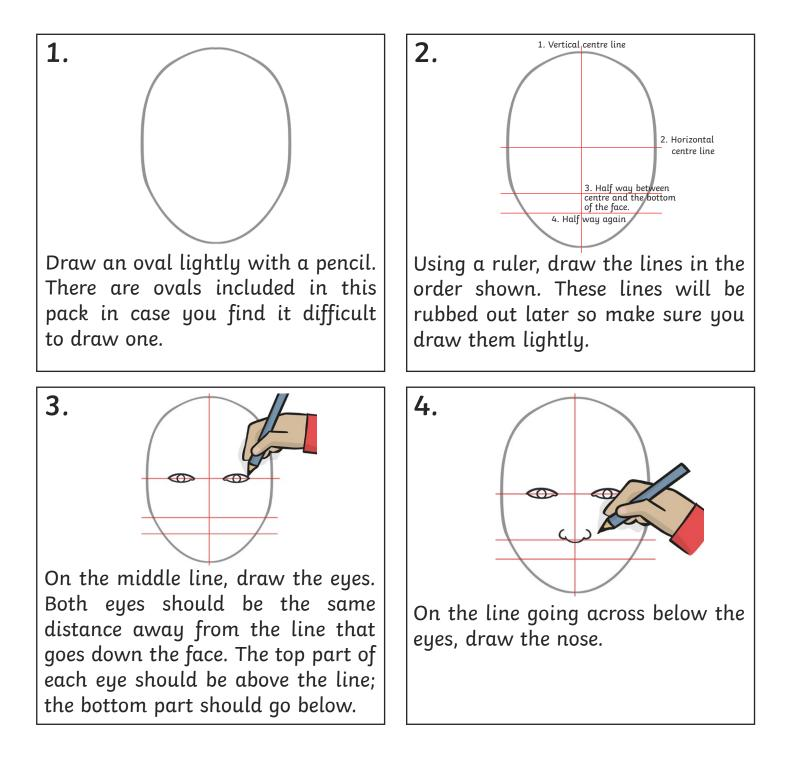
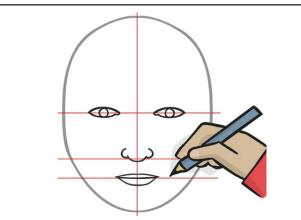
Create a Family Portrait

A portrait is a drawing of a person. It shows a person's face and sometimes part of their shoulders. Use these step-by-step instructions to draw portraits of people in your family. You could draw portraits of family members you can't see at the moment, to help you think about them.

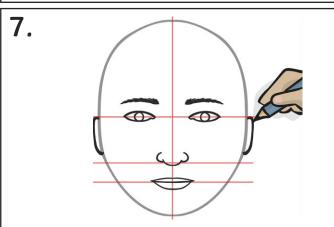




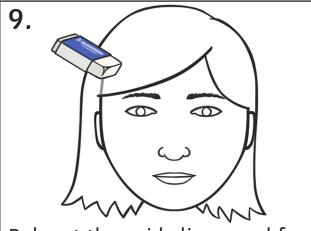


5.

On the line underneath the nose, draw the lips. The top lip should be above the line; the bottom lip should go below.



Draw the ears either side of the face. Start each ear on the eye line and finish each ear before the nose line.



Rub out the guide lines used for the eyes, nose and lips. Rub out any of the oval that is covered by hair.

